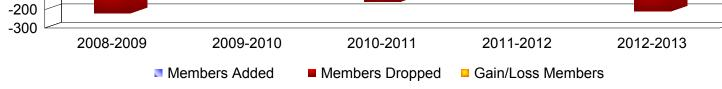
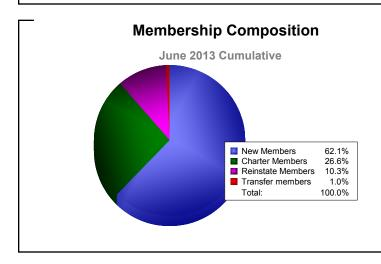
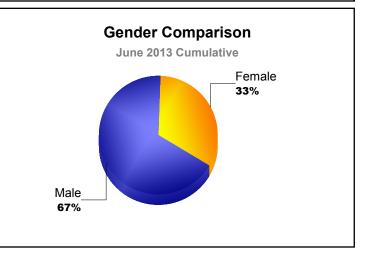
District LD 1

Year	New Clubs	Dropped Clubs	Gain/ Loss Clubs	New Members	Charter Members	Reinstate Members	Transfer Members	Total Member Added	Total Members Dropped	Gain/ Loss Members
2008-2009	3	-1	2	193	80	25	8	306	-219	87
2009-2010	0	-3	-3	177	8	4	15	204	-137	67
2010-2011	1	-1	0	166	20	9	5	200	-157	43
2011-2012	1	0	1	146	25	2	3	176	-143	33
2012-2013	4	-1	3	259	111	43	4	417	-210	207
Average	2	-1	1	188	49	17	7	261	-173	87
4 3 4 5 6 6 6 7 7 7 7 7 7 7 7 7 7 7 7 7										
Members										
500 400 300 200 100 -100 -200	306	87	204	67	200		176 -143	33	17 -210	07







MBR0065